



# WHAT WILL YOUR CHILDREN CHANGE TODAY?

### Dear EDUHERO,

It is YOU who has the power to create the next generation of thinkers, collaborators, communicators, and innovators!

It is YOU who can channelize their positive energies and make them believe that they are **NOT helpless**, **that CHANGE** is possible, and that **THEY** can drive it.

Today Design for Change gives you the simple formula to unleash every child's **I CAN Superpower!** Go ahead tell your children they are not the **FUTURE**, they are the **NOW!** and they don't need permission to make the world a better place!

Join schools in more than 40 countries and get your children be part this global movement.... led by children.

**Kiran Bir Sethi**Founder, Design For Change

### OVER 100 PRIZES TO BE WON!

PARTNERS / PRIZES

ADD YOUR LOGOS HERE



Make super squads of 5 team members. Now follow these 4 steps

## SUBMIT YOUR STORY ON

## CHALLENGE.DFCWORLD.COM



#### THINK FROM YOUR HEART

The first step towards making change happen is to try to understand how people feel.

#### 1.OBSERVE

Look at your surroundings closely. Observe things that bother you (hot spots) Create a map of your observations - map your world through these

- What you SEE (eg. furniture, spaces, garbage etc.)
- What you FEEL (eg. bullying, exam pressure, etc.)
- What you **HEAR** (eg. language, discrimination, etc.)

#### 2.VOTE

Share your observations with the team & vote for the one situation that you would all like to see changed

#### 3. DIG DEEPER

After selecting the issue, dig deeper to understand it better. Here are some questions that will help you do this.

- WHEN does it happen?
- WHERE does it happen?
- WHO is being affected?

#### 4.ENGAGE

Now, go and talk to people who are involved and affected by the situation.

Interview them to understand their concerns so that you can design your solution WITH them and not FOR them.



#### VISUALIZE CHANGE

The clearer we can **IMAGINE** it, the better we can DO it!

#### 1.BRAINSTORMING TOOLS

- All ideas are good ideas.
- don't shy away from the wild ones.
- Build on the ideas of others use the word 'and' instead of 'but'.
- Illustrate your ideas for better clarity.
- Some tips to consider. Is your solution:
- bold in nature
- easy to replicate
- long lasting
- impacting maximum number of people

### 2.VOTE

Vote for the ideas that best address each part of the situation to 'design for change'.



## THINGS TO REMEMBER

Try to think beyond the first or 'obvious' solution and collect as many ideas from as many people as possible.

#### MAKE CHANGE HAPPEN

Be the **CHANGE!** 

#### **1.PLAN**

Consider the following while planning:

- What resources will be required?
- What is the budget?
- How will you get the money?
- How many people will be required?
- How much time will it take?
- How will you document your work?

Choose your roles and responsibilities keeping your strengths in mind.

### 2.IMPLEMENT

Go out and put your plan in to action. YES, YOU CAN!

#### 3.REFLECT

- What **3 things** did you learn about the situation?
- What **2 things** did you learn about your team-mates?
- What **1 thing** did you learn about yourself?

Think about ways to sustain the impact of your project?



THINGS TO REMEMBER

Try and reach out

to organizations or

professionals working

Ask your teachers for

and partnering

with them.

in your area of concern

help in contacting them

#### "I CAN! NOW YOU CAN TOO!

Sharing your story with the world will inspire other children to say I CAN!

#### **1.SUBMIT**

- Share your story with us at challenge.dfcworld.com Please follow the submission guidelines given on the site.
- You can either submit a photo story or a video story. Fill in the questions of every step and upload photos for each step in photo story or just paste the youtube link of your video incase of the video story.

#### PLEASE REMEMBER

You can upload max 4 photos for each step and the video should not be longer than 3 mins.

#### 2.INSPIRE

Here are some ideas to spread the magic of your story :-)

- School assembly
- Newspaper article
- TV Show
- Radio
- Social media
- Performance



#### **DEAR MENTOR**

#### **GETTING STARTED**

Introduce your students to the idea that changing lives can be meaningful and fun.

A winning story in comic book format is included for your reference. Read it with your students to start a discussion on enabling change. You can show them more of our winning stories at stories.dfcworld.com

#### **ELIGIBILITY**

The DFC I CAN School Challenge is open to all school students. The ideal age group is 8 -13 years.

The participation is absolutely free. All it needs is for you to tell your children they CAN, and they WILL:-)

#### **JURY PROCESS**

The DFC judges look for stories led by children, where they choose to tackle challenges that directly bother them.

The judges also look for evidence of children engaging with their community to understand needs and perspectives while dealing with the challenge at hand.

Higher points are allotted for generating a large variety of ideas, and selecting those that directly fulfill the needs of the people the children are designing a solution for.

Help your students think beyond obvious answers like raising money or conducting a rally.

#### **ENDORSEMENTS**

### DR. HOWARD GARDNER



"Design for Change (DFC) is one of the most exciting and important educational programs that I know of, with the potential for impact in numerous countries around the globe....Our first wave of studies documents clear improvements in student empathy as well as challenges in enhancing problem solving abilities...DFC provides a valuable model for a wide range of educational innovations'

#### DATES TO REMEMBER

REGISTRATION **15TH AUGUST SUBMISSION 2ND NOVEMBER** RESULTS **14TH NOVEMBER** 

#### WHY SHOULD YOU PARTICIPATE?

The DFC Program offers you a structured way to teach the 21st century skills like leadership, communication, collaboration and creative thinking. The program also enhances confidence and self-belief among children. Students move from a mindset of 'CAN I?' to 'I CAN!' Research proves that this confidence can help improve their academic score by up to 28%.


(Boyatzis, R)

## **GET INSPIRED!**

### **JUST FOR KICKS**

Design for Change School Challenge, India 2011 | Lokenete Yashwantrao Chavan Vidyaniketan, Pune, Maharashtra Watch the story: bit.ly/dfc-justforkicks



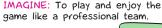


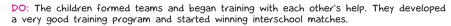


FEEL: Students realized that they could not play properly and there was no order.



IMAGINE: To play and enjoy the















They continued to coach their football team as well as 7 other school teams. They were able to expand coaching team and train two coaches in each school to help them. These little kids brought a revolutionary change not only in their school, but also in 7 other schools with their imagination and zest.

